Office/Retail Space for Lease





- Great for any type of office users
- Located on the bus line
- Parking in the rear lot for tenants and clients
- On site management
- Tenant responsible for electric and phone service
- Landlord responsible for heat, air, trash removal

4977 Delhi Pike - Unit #2

- 400 SF on second floor
- Large modern open room with conference room
- Built in cabinets for storage
- Carpet throughout
- · Individual restroom in the office
- Great for an architect, builder, accountant, or individual office user looking to have their own space.

4977 Delhi Pike - Unit #3

- 650 SF Space on First Floor with second floor balcony space
- Side door access in the first floor office area
- New updated interior office with unique look
- 2 separate offices on the first floor with restroom
- 2 separate office on the second floor with sink
- \$1,400/month

4983 Delhi Pike - Unit #5

- 1,200 SF Space on First Floor
- Large modern open lobby
- Hardwood floors throughout the space
- Beautifully decorated with updated painted interior
- 3 separate offices and restroom
- Call Agent

LOCATION

4977-4983 Delhi Pike

Cincinnati, OH 45238

CONTACT

Karen Duesing

karen.duesing@everestrealestate.com \$13/769-2518



Demographics	<u>I-Mile</u>	3-Mile	<u>5-Mile</u>
Population:	15,608	85,336	204,002
Households:	5,805	33,094	83,554
Avg HH Income:	\$75 177	\$67.429	\$68,001

Traffic Count:


Delhi Pike at Klemme Drive = 16,065 2020



COMMERCIAL REAL ESTATE SERVICES

WEB WWW.everestrealestate.com TEL 513-769-2500 FAX 513-769-2512 9902 Carver Road, Sycamore Office Park, Suite 105, Cincinnati, Ohio 45242

400 SF Space for Lease



650 SF Space for Lease











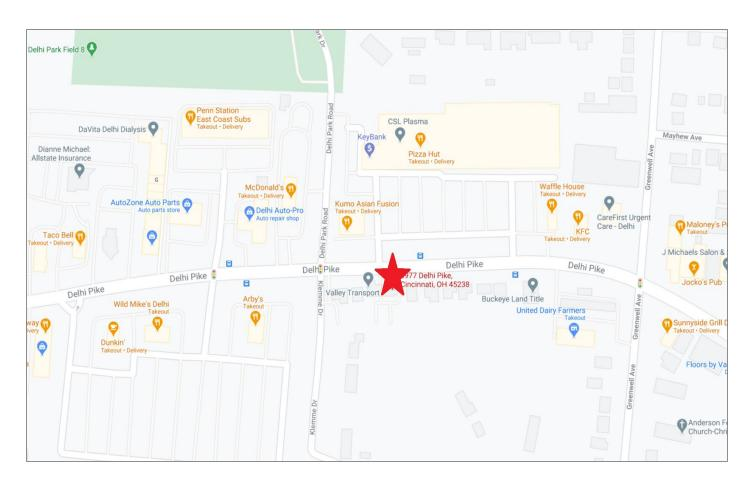
1,200 SF Space for Lease

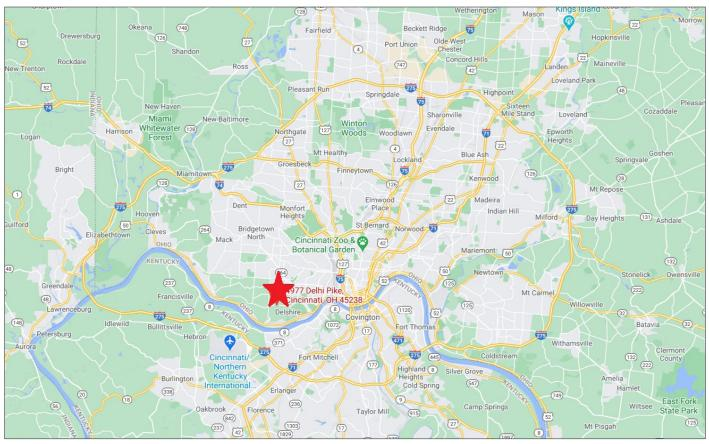






4977-4983 Delhi Pike







Demographic Summary Report

Executive Center

4977-4983 Delhi Ave, Cincinnati, OH 45238

Building Type: Class C Office

Total Available: **0 SF** % Leased: **100%**

Class: **C** RBA: **7,500 SF**

Rent/SF/Yr: -

Typical Floor: 3,750 SF



Radius	1 Mile		3 Mile		5 Mile	
Population						
2025 Projection	15,764		85,879		206,096	
2020 Estimate	15,608		85,336		204,002	
2010 Census	15,256		85,225		199,987	
Growth 2020 - 2025	1.00%		0.64%		1.03%	
Growth 2010 - 2020	2.31%		0.13%		2.01%	
2020 Population by Hispanic Origin	182		3,481		7,319	
2020 Population	15,608		85,336		204,002	
White	14,529	93.09%	64,673	75.79%	146,734	71.93%
Black	458	2.93%	16,488	19.32%	48,136	23.60%
Am. Indian & Alaskan	19	0.12%	348	0.41%	658	0.32%
Asian	301	1.93%	1,392	1.63%	3,180	1.56%
Hawaiian & Pacific Island	5	0.03%	252	0.30%	354	0.17%
Other	296	1.90%	2,182	2.56%	4,940	2.42%
U.S. Armed Forces	19		27		88	
Households						
2025 Projection	5,862		33,286		84,402	
2020 Estimate	5,805		33,094		83,554	
2010 Census	5,701		33,261		82,198	
Growth 2020 - 2025	0.98%		0.58%		1.01%	
Growth 2010 - 2020	1.82%		-0.50%		1.65%	
Owner Occupied	4,431	76.33%	19,566	59.12%	45,019	53.88%
Renter Occupied	1,373	23.65%	13,528	40.88%	38,535	46.12%
2020 Households by HH Income	5,803		33,093		83,554	
Income: <\$25,000	987	17.01%	8,358	25.26%	23,008	27.54%
Income: \$25,000 - \$50,000	1,235	21.28%	8,424	25.46%	19,738	23.62%
Income: \$50,000 - \$75,000	1,076	18.54%	5,747	17.37%	14,831	17.75%
Income: \$75,000 - \$100,000	1,035	17.84%	3,809	11.51%	8,815	10.55%
Income: \$100,000 - \$125,000	696	11.99%	2,931	8.86%	6,735	8.06%
Income: \$125,000 - \$150,000	335	5.77%	1,330	4.02%	3,746	4.48%
Income: \$150,000 - \$200,000	297	5.12%	1,242	3.75%	2,873	3.44%
Income: \$200,000+	142	2.45%	1,252	3.78%	3,808	4.56%
2020 Avg Household Income	\$75,177		\$67,429		\$68,001	
2020 Med Household Income	\$65,468		\$49,091		\$48,541	
l .						

